


IQOS ORIGINALS DUO™



Operator Proofreader

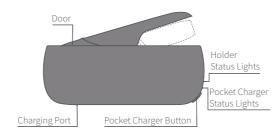
Line Manager Account Manager

Light Box Light Box

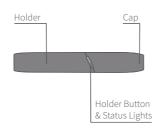
Black

GREY


IQOS ORIGINALS DUO™ Pocket Charger*



IQOS ORIGINALS DUO™ Holder*



*IQOS ORIGINALS DUO™ is compatible with IQOS 3 and IQOS 3 DUO. *IQOS ORIGINALS DUO™ is compatible only with HEETS™.

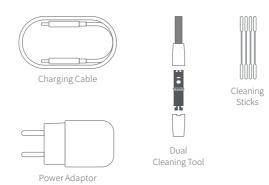


	Op
	Line
-	Lig

	Operator	Proofreader	
Li	ne Manager	Account Manager	-
	Light Box	Light Box	



Charging and Cleaning





For the full user guide, **Customer Care** and **Extended support**

services for IQOS users,

www.iqos.com/myiqos

FEATURES AND SETTINGS

log in on www.iqos.com/

originals and follow the

14/06/2022 20:42



	+	
Project and Job Number CR10522_H218205_P498527	Client Philip Morris International	Type Area Box (h x w)
Publication	Market Global	Trim Box (h x w) 140.00 x 80.00 mm
Insertion Date	Operator	Bleed Box (h x w) 140.00 x 80.00 mm
Contact		Date & Time



Light Box

Light Box

Getting Started



TURN ON

Press and hold IQOS

ORIGINALS DUO™ Pocket Charger Button for 4 seconds, then release; Holder Status Lights and Pocket Charger Status Lights will turn on slowly.



CHARGE HOLDER

Insert IQOS ORIGINALS DUO™ Holder into the IQOS ORIGINALS DUO™ Pocket Charger, then close door to charge.

Holder Status Light will show Holder charge level.





Contact

	I		
Project and Job Number	Client		Type Area Box (h x w)
CR10522_H218205_P498527	Philip Morris Internation	nal	
Publication	Market		Trim Box (h x w)
	Global		140.00 x 80.00 mm
Insertion Date	Operator		Bleed Box (h x w)
			140.00 x 80.00 mm

Type Area Box (h x w)		Operator
Trim Box (h x w)	_	
140.00 x 80.00 mm	L	ine Manag
Bleed Box (h x w)		
140.00 x 80.00 mm		Light Box
Date & Time		9
14/06/2022 20:42		

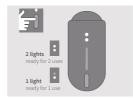
Operator	Proofreader	
e Manager	Account Manager	Π

Light Box



Check Holder Status





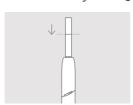
CHECK HOLDER STATUS

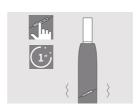
Press & release the Holder Button to check status. Holder Lights indicate IQOS ORIGINALS DUO™ Holder battery level.

CHECK HOLDER STATUS ON IQOS ORIGINALS DUO™ POCKET CHARGER

Press & release Pocket Charger Button to check IQOS ORIGINALS DUO™ Holder battery level.

How to use your IQOS ORIGINALS DUO™





1. INSERT HEETS™

Insert and gently press the HEETS™ to the line on the filter with filter facing outside.

2. START HEATING

Press Holder Button until IQOS ORIGINALS DUO™ Holder vibrates and Light(s) pulses white.



		Ψ	
Project and Job Number CR10522_H218205_F	I	Client Philip Morris International	Type Area Box (h x w)
Publication		Market Global	Trim Box (h x w) 140.00 x 80.00 mm
Insertion Date		Operator	Bleed Box (h x w) 140.00 x 80.00 mm
Contact			Date & Time 14/06/2022 20:42



Light Box

Light Box



How to use your IQOS ORIGINALS $\mathsf{DUO^{\mathsf{TM}}}$



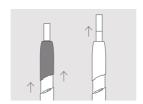
3. BEGIN USE

Start using once IQOS ORIGINALS DUO™ Holder vibrates twice.



4. NEARLY COMPLETE

To signal the last 30 seconds or last 2 puffs, IQOS ORIGINALS DUO™ Holder will vibrate twice with Light(s) pulsing white.



5. REMOVE HEETS™

Slide Cap upward and then remove used HEETS™.



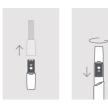
		Ψ	
Project and Job Number CR10522_H218205_	P498527	Client Philip Morris International	Type Area Box (h x w)
Publication		Market Global	Trim Box (h x w) 140.00 x 80.00 mm
Insertion Date		Operator	Bleed Box (h x w) 140.00 x 80.00 mm
Contact			Date & Time 14/06/2022 20:42

Д

Operator		Proofreader	
Line Manag	er	Account Manager	
Light Box		Light Box	



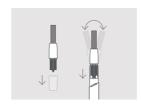
How to Clean



1. ROTATING HEAD

When device is cool, slide Cap upwards and remove completely.

Insert the Rotating Head of the Dual Cleaning Tool and **rotate** gently.



2. SWEEPING HEAD

Insert the Sweeping Head of the Dual Cleaning Tool and gently move it sideways from **left to right.**

14/06/2022 20:42

Clean daily for optimal experience.



USE CLEANING STICK

Insert Cleaning Stick to wipe inside of the Holder. Do not touch the blade with the Cleaning Stick.



	Ψ	
Project and Job Number CR10522_H218205_P498527	Client Philip Morris International	Type Area Box (h x w)
Publication	Market Global	Trim Box (h x w) 140.00 x 80.00 mm
Insertion Date	Operator	Bleed Box (h x w) 140.00 x 80.00 mm
Contact	·	Date & Time



Cyan Magenta Yellow

Black GREY LIGHT GREY

Quick Tips

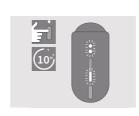




Press & release Pocket Charger Button, to check

battery level.

Lights will turn on to indicate battery status.




TO RESET

Press Pocket Charger Button until lights fade out, then release.

All Status Lights will turn OFF, blink twice, and progressively fade in, to


confirm a RESET.



LIGHTS BLINK WHITE TWICE

IQOS is outside operating temperature range (0° C-40° C) or Holder needs to be inserted in Pocket Charger with door closed till it is fully

charged.



LIGHT BLINKS RED

Reset IQOS ORIGINALS DUO™.

If red light blinking persists, contact Customer Care.

14/06/2022 20:42

$\overline{}$	
=	
_	
Hogarth V	Vorldwide

	Ψ	
Project and Job Number CR10522_H218205_P498527	Client Philip Morris International	Type Area Box (h x w)
Publication	Market Global	Trim Box (h x w) 140.00 x 80.00 mm
Insertion Date	Operator	Bleed Box (h x w) 140.00 x 80.00 mm
Contact		Date & Time









This is the safety alert symbol. It is used to alert you to potential physical iniury hazards.

SAFETY WARNINGS AND **INSTRUCTIONS**

PLEASE READ ALL SAFETY WARNINGS AND INSTRUCTIONS BEFORE USE TO AVOID INJURY.

These safety warnings and instructions cannot cover all possible conditions that could occur and users should exercise care and caution.

Keep these safety warnings and instructions for future reference as they contain important information.

Intended Users

- IQOS ORIGINALS DUO™ and HEETS™ are for adult-use only.
- IQOS ORIGINALS DUO™ and HEETS™ are intended for use by current adult smokers who would otherwise continue to smoke.
- Children and adolescents should never use IOOS ORIGINALS DUO™ or HEETS™ under any circumstances.
- IQOS ORIGINALS DUO™ or HEETS™ should not be used by people with reduced physical, sensory, or mental capabilities, or lack of experience and knowledge, unless they have been given supervision or instruction concerning their use and understand the risks involved.

Tobacco and Nicotine

- HEETS™ contain nicotine, which is addictive.
- IQOS ORIGINALS DUO™ and HEETS™ are not risk-free. The best way to reduce tobaccorelated health risks is to quit tobacco and nicotine use altogether.
- Some users of IQOS ORIGINALS DUO™ and HEETS™ reported experiencing abdominal pain, chest pain, choking sensation, cough, difficulty breathing, dizziness, dry mouth, dry throat, gingivitis, headache, malaise, nasal stuffiness, nausea, mouth irritation, palpitations, throat irritation, and vomiting.
- · Nicotine-containing products should not be used by people who have or are at risk of heart disease, are diabetic, are epileptic, or are experiencing seizures
- · Nicotine-containing products should not be used during pregnancy or while breastfeeding. If you are pregnant, breast-feeding, or think you may be pregnant, you should quit tobacco and nicotine use altogether.
- Stopping smoking or switching to IQOS ORIGINALS DUO™ and HEETS™ or other nicotinecontaining products may require the adjustment of the dosing of certain medicines (e.g. theophylline, clozapine, ropinirole).
- If you have questions about whether you should use IQOS ORIGINALS DUO™ and HEETS™ given an existing health condition, consult a health care professional.



	Ψ	
Project and Job Number CR10522_H218205_P498527	Client Philip Morris International	Type Area Box (h x w)
Publication	Market Global	Trim Box (h x w) 140.00 x 80.00 mm
Insertion Date	Operator	Bleed Box (h x w) 140.00 x 80.00 mm
Contact		Date & Time 14/06/2022 20:42

Operator	Proofreader
Line Manager	Account Manager
Light Box	Light Box





▲ IMPORTANT SAFETY INFORMATION

▲ WARNING Choking, Ingestion and Handling Hazard

- Keep IOOS ORIGINALS DUO™ and HEETS™ out of reach of children at all times.
- CHOKING HAZARD IQOS ORIGINALS DUO™ device, accessories and HEETS™ contain small parts.
- INGESTION HAZARD If a HEETS™ is swallowed, seek medical attention immediately due to risk of nicotine intoxication.

▲ WARNING Electronic and Battery Hazards

Electrical Risks

Failure to follow these Safety Warnings and Instructions could result in fire, explosion, electric shock, injury, or damage to the product or other property:

- Only Intended Users should use IQOS ORIGINALS DUO™.
- Only charge the IQOS ORIGINALS DUO™ Pocket Charger with the approved IQOS ORIGINALS DUO™ Power Adaptor model supplied in the box or available from your local or online IQOS™ stores for charging purposes. See the Technical Data section of this User Guide for a list of approved IQOS
- Do not use third-party accessories with IQOS ORIGINALS $\text{DII}\Omega^{\text{TM}}$


ORIGINALS DUO™ Power Adaptor models.

- Only charge the IQOS ORIGINALS DUO™ Pocket Charger using Safety Extra Low Voltage. See the Technical Data section of this User Guide for details on voltage.
- Do not use IQOS ORIGINALS DUO™ where the use of electronic devices is prohibited.
- Only charge the IQOS ORIGINALS DUO™ Pocket Charger indoors as indicated by the symbol △.

14/06/2022 20:42



	\vee		
Project and Job Number CR10522_H218205_I	P498527	Client Philip Morris International	Type Area Box (h x w)
Publication		Market Global	Trim Box (h x w) 140.00 x 80.00 mm
Insertion Date		Operator	Bleed Box (h x w) 140.00 x 80.00 mm
Contact		•	Date & Time



GREY

- Do not use IQOS ORIGINALS DUO™ or charge the IQOS ORIGINALS DUO™ Pocket Charger and/or IQOS ORIGINALS DUO™ accessories if they are damaged, tampered, or broken.
- Do not use IQOS ORIGINALS DUO™ if its batteries appear to be leaking.
- Do not use, charge, or store IQOS ORIGINALS DUO™ in places with high temperature (such as inside a car in summer, or near heat sources such as radiators or fireplaces).
- Do not use IQOS ORIGINALS DUO™ where flammable materials, liquids and gases are present.
- Never immerse or put IQOS ORIGINALS DUO™ or its accessories in contact with water and/or other liquids. Do not touch IQOS ORIGINALS DUO™ and/or its accessories if they become wet or immersed in any liquid.
- Never dispose of IQOS ORIGINALS DUO™ and/or its accessories with other household waste, as it may come into contact with water and/or other liquids.
- Do not clean the device with any cleaning agent.
 Clean the USB charging port on the IQOS ORIGINALS DUO™
- Pocket Charger periodically to avoid accumulation of foreign matters (such as dust particles), and inspect USB port for foreign materials before using USB connector.
- Disconnect IQOS ORIGINALS DUO™ and/or its accessories from any source of power if it overheats, fumes, ignites, or burns while charging.
- Do not touch IQOS ORIGINALS DUO™ and/or its accessories if they do overheat, fume, ignite, or burn.





GREY

- Handle with care. Do not drop IQOS ORIGINALS DUO™ or subject it to strong shock.
- Do not attempt to open, service, modify, or repair any component of IQOS ORIGINALS DUO™ or to replace any of the components or batteries.
- Only use IQOS ORIGINALS DUO™ in ambient temperatures hetween N° and 4N° C

Battery Risks

IQOS ORIGINALS DUO™ is powered with sealed Lithium-ion (Li-on) batteries. Under normal conditions of use, the battery is sealed

- If fluid from leaked battery is swallowed, seek medical attention immediately. Do not induce vomiting or ingest food or drink.
- · If vapor from leaked battery liquid is inhaled, get fresh air and seek medical attention.
- · If fluid from leaked battery is in contact with skin, wash hands and do not touch eyes.
- · If fluid from leaked battery is in contact with eyes, immediately flush with running water for at least 15 minutes and seek medical attention immediately.



Failure to follow these Safety Warnings and Instructions could result in thermal burns:

Store IQOS ORIGINALS DUO™ and HEETS™ in a clean, dry, cool place.

Do not use HEETS™ that have been exposed to excessive heat or moisture.

- Do not expose IQOS ORIGINALS DUO™ and HEETS™ to high humidity conditions or direct
- Do not remove a HEETS™ while in use. Never attempt to touch the IQOS ORIGINALS DUO™ heating blade.
- Never use IQOS ORIGINALS DUO™ Holder without Holder cap.

▲ CAUTION Allergic Reaction Risk

- · Using IQOS ORIGINALS DUO™ and HEETS™ could cause an allergic reaction, such as swelling of the face, lips, tongue, gums, throat, or body, difficulty breathing, or wheezing.
- Stop using IQOS ORIGINALS DUO™ and HEETS™ and seek medical attention immediately if you experience any of the symptoms listed above as they may indicate a serious allergic reaction.

EXCLUSIVE USE OF HEETS™

- Only purchase IQOS ORIGINALS DUO™ and HEETS™ from your local or online IQOS™ stores or other authorized retailers.
- Only use IQOS ORIGINALS DUO™ with HEETS™. Never use IQOS ORIGINALS DUO™ with a cigarette or similar products that are not approved for usage with IQOS ORIGINALS DUO™. Doing so may result in injury.
- Do not modify HEETS™ in any way or add any substance to HEETS™. Doing so may result
- · HEETS are one-use only and they shall never be reused, lit up with a lighter or a match, or any other fire source.

Date & Time 14/06/2022 20:42

	=
Hogarth W	orldwide/

Contact

Project and Job Number CR10522_H218205_I	P498527	Client Philip Morris Internationa	al	Type Area Box (h x w)	
Publication		Market Global		Trim Box (h x w) 140.00 x 80.00 mm	
Insertion Date		Operator		Bleed Box (h x w) 140.00 x 80.00 mm	

ſ _	Operator	Proofreader
Li	ine Manager	Account Manager
	Light Box	Light Box



Reporting of adverse events or incidents

- If you experience any unwanted health effect when using IQOS ORIGINALS DUO™ and/or HEETS™, consult a health care professional.
- You can report any adverse experience or incident directly by contacting your local Call
 Centre (details can be found in the Customer Care & Warranty booklet). By reporting
 adverse experiences or incidents, you can help provide more information on the safety
 of this product.
- · For more information please go to www.iqos.com.

TECHNICAL DATA

Holder: Pocket Charger:

1QOS 3 Model A1404/

(QOS ORIGINALS DUO™

Model A1406

Battery type: Li-ion
rechargeable battery

Input: 5 V ■■■ 1.6 A

Bluetooth* 4.1

Butcoth* 4.1

The IQOS ORIGINALS DUO™ Pocket Charger is marked with the symbol ⊅—∰ followed by "SXXAXX," which indicates the IQOS ORIGINALS DUO™ Pocket Charger can only be charged using one of the approved IQOS ORIGINALS DUO™ Power Adaptor models listed below.

Power Adaptor:

Model: S82A40, S82A41, S82A42, S82A43, S82A45, S82A46

Input: 100 V-240 V~ 50-60 Hz 0.3 A Output: 5.0 V 2.0 A

Output power: 10.0 W Average active efficiency: 79.0 %

No load power consumption: <0.09 W

Use with Charging Cable Type C

INFORMATION FOR DISPOSING OF IQOS ORIGINALS DUO™

This symbol on the product or on its packaging indicates that this product and its individual parts (including batteries) must not be disposed of with your other household waste. Instead, it is your responsibility to dispose of your waste equipment by bringing it to a designated collection point for the recycling of waste

of electrical and electronic equipment. Waste batteries can be returned free of charge at the point of sale.

The constant collection and recycling of your waste equipment finely displaytrains lat the

The separate collection and recycling of your waste equipment (including batteries) at the time of disposal will help to conserve natural resources and ensure that it is recycled in a manner that protects human health and the environment. Disposing of waste equipment as unsorted municipal waste (e.g. by waste incineration or land filling) can have negative effects on the environment and human health.



	Ψ	
Project and Job Number CR10522_H218205_P498527	Client Philip Morris International	Type Area Box (h x w)
Publication	Market Global	Trim Box (h x w) 140.00 x 80.00 mm
Insertion Date	Operator	Bleed Box (h x w) 140.00 x 80.00 mm
Contact		Date & Time 14/06/2022 20:42

Operator	Proofreader	
Line Manager	Account Manager	
Light Box	Light Box	



BATTERY REMOVAL INSTRUCTIONS

(FOR DISPOSAL AND RECYCLING)

Batteries must not be removed by the consumer. At end of product life, only an authorized recycler may safely remove batteries by following the steps below.

IQOS ORIGINALS DUO™ Pocket Charger (A1505):

- Step 1: The device should be fully discharged before disassembling it. Remove the cover, then remove the screw on both sides.
- Step 2: Detach the charger from the hull.
- Step 3: Unscrew to remove the retainer.
- Step 4: Detach all FPC and connector to remove the charger PCB. Step 5: Remove battery and dispose according to local regulations.

IOOS ORIGINALS DUO™ Holder (A1406):

- Step 1: The device should be fully discharged before disassembling it. Remove the front
 - housing from the holder.
- Step 2: Remove the rear housing.
- Step 3: Remove the power button from the holder.
- Step 4: Remove the glue and solder to detach the battery from the middle part and frame. Middle part must cut open due to glue.
- Step 5: Remove battery and dispose of according to local regulations.

Confirmation of Compliance

Hereby, Philip Morris Products S.A. declares that IQOS ORIGINALS DUO™ is in compliance with the essential requirements and other relevant provisions of Directive 2014/53/EU. The official Declaration of Conformity may be found at: www.pmi.com/declarationofconformity IQOS ORIGINALS DUO™ Model A1505 operates within the 2.402 - 2.480GHz frequency band with a maximum RF output power below 10.0 dBm.

Designed and manufactured under the authority of Philip Morris Products S.A., Quai Jeanrenaud 3, 2000 Neuchâtel, Switzerland.



The Bluetooth® word mark and logos are registered trademarks owned by Bluetooth SIG, Inc. and any use of such marks by Philip Morris Products S.A. and its affiliates is under license

© 2019 Copyright Philip Morris Products S.A.





Insertion Date

Contact

	Ψ	
Project and Job Number	Client	Type Area Box (h x w
CR10522_H218205_P49852	7 Philip Morris International	
Publication	Market	Trim Box (h x w)
	Global	140.00 x 80.00 m

Operator

140.00 x 80.00 mm
Bleed Box (h x w)
140.00 x 80.00 mm

14/06/2022 20:42

Date & Time

	Operator	Proofreader
L	ine Manager	Account Manager
	Light Box	Light Box